



HRE3601



**Product:** 36 Inch Professional Electric Range in Stainless Steel **Model Number:** HRE3601

TECHNICAL DETAILS		
Fuel Type	Electric	
Construction	Freestanding	
Color	Stainless Steel	
Voltage	240V 50A	
Frequency (Hz)	60 Hz	
Controls Type	Zinc Alloy Knobs	
Control Panel	Blue LED	
Hot Surface Indicator Light	Front Right Corner of Cooktop w/Temp at 150°F (65°C)	

COOKTOP PERFORMANCE		
Cooktop	Black Polished Plate Glass Ceramic Cooktop	
Total Elements	5	
1] Front Left Element (Dual)	3000W	
[2] Front Right Element (Dual)	3000W	
3] Rear Left Element (Single)	1200W	
4] Rear Middle Element (Single)	100W	
5] Rear Right Element (Single)	1200W	



## **FEATURES & BENEFITS**

- Smooth Glass Top: Easy to fit in a 36-Inch space, this freestanding professional electric range features a frameless glass top that is flush with the countertop giving it a seamless look that is easy to clean.
- Five Heating Elements: Five element cooktop gives you the ultimate cooking flexibility with a powerful radiant cooktop. From a 100W warming zone to a high-powered 3,000W quick boil element, this range gives you the power to master any meal.
- True Convection Fan: The true convection fan blows heat from the 1300W heating element for more even heating and optimum cooking and baking results.
- LED Control Panel Lights: When in operation, the LED control panel lights illuminate a striking blue for an added pop of color.
- Large Oven Capacity: 6.0 cu. ft. oven capacity can accommodate multiple dishes for enhanced cooking.
- Heavy Duty Control Knobs: Heavy duty, die-cast metal heating element control knobs add style and durability.
- Brilliant Blue Porcelain Interior: The brilliant blue porcelain interior adds a bold, stylish touch to your professional range.
- Multiple Cooking Modes: Multiple cooking modes including bake, convection bake and broil give you the flexibility you need to create masterful meals.

## **ACCESSORIES**

2 Oven Racks, 1 Broiler Pan






**WARRANTY: 2 YEARS PARTS AND LABOR** 

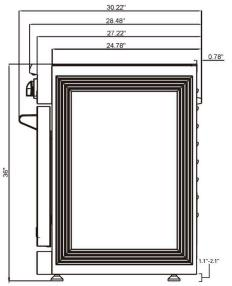


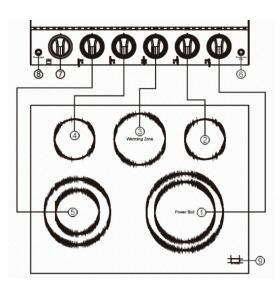




HRE3601







HEAT ELEMENT DIMENSIONS		
01 Right Front	9" / 12"	
02 Right Rear	6"	
03 Left Rear	6"	
04 Left Front	6" / 9"	

OVEN PERFORMANCE		
Oven Capacity	6.0 cu. ft.	
Oven Functions	Bake, Convection Bake and Broil	
Oven Color	Blue	
Top Heating Element Power	3500W	
Lower Heating Element Power	3500W	
Convection	True Convection with 1300W Heating Element	
Oven Light	1, Rear	
Oven Racks	2	
Oven Rack Material	Chrome Plated	
Rack Positions	6	
Baking Sheet	Fits 29" x 16" Baking Sheet	

REQUIRED CUTOUT SIZE		
Cutout Width	36"	
Cutout Height	36"	
Cutout Depth	24"	

CONTROL KNOBS		
01	Right Front : 9" & 12", 3000W Combined	
02	Right Rear: 6", 1200W	
03	Warming Center: 100W	
04	Left Front: 6", 2000W	
05	Left Front: 6" & 9", 3000W Combined	
06	Convection Fan Switch	
07	Oven Knob	
08	Oven Light Switch	
09	Hot Surface Indicator	

PRODUCT DIMENSIONS		
Product Width	37 3/4"	
Product Height 36" - 37"	36"	
Product Depth (including door)	30 2/9"	
Adjustable Legs	1" Max	